# **ALICE IN KEOKUK COUNTY**

2022 Point-in-Time Data

PALICE

Population: 10,026 • Number of Households: 4,085

Median Household Income: \$60,016 (state average: \$69,588) Labor Force Participation Rate: 59.8% (state average: 66.6%)

ALICE Households: 28% (state average: 26%) • Households in Poverty: 13% (state average: 11%)

## Financial Hardship Over Time

ALICE is an acronym for Asset Limited, Income Constrained, Employed — households that earn more than the Federal Poverty Level, but less than the basic cost of living for the county (the ALICE Threshold). Households below the ALICE Threshold — ALICE households plus those in poverty — can't afford the essentials.

Households move below or above the ALICE Threshold as economic factors and circumstances change. This was especially true amid the economic crosscurrents of the COVID-19 pandemic, with higher wages, inflation, and additional pandemic assistance. By 2022, 1,677 households (41%) were below the ALICE Threshold in Keokuk County.

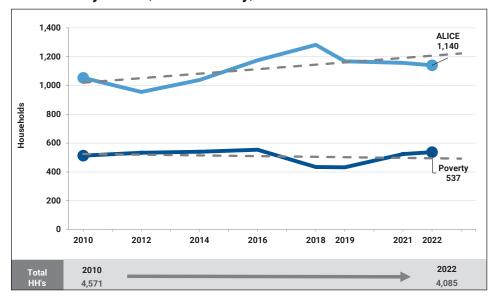
## The Cost of Basics Outpaces Wages

The Household Survival Budget reflects the minimum cost to live and work in the current economy and includes housing, child care, food, transportation, health care, technology, and taxes. It does not include savings for emergencies or future goals like college or retirement. The Household Survival Budget is calculated at the county level and by household composition, as costs can vary greatly depending on location and household needs.

In 2022, household costs in Keokuk County were well above the Federal Poverty Level of \$13,590 for a single adult and \$27,750 for a family of four.

To see costs for different household compositions in Keokuk County, visit <a href="UnitedForALICE.org/Household-Budgets/lowa">UnitedForALICE.org/Household-Budgets/lowa</a>

#### Households by Income, Keokuk County, 2010-2022



Note: See an interactive version of this data at <u>UnitedForALICE.org/lowa</u> Sources: ALICE Threshold, 2010–2022; American Community Survey, 2010–2022

Household Survival Budget, Keokuk County, 2022		
	SINGLE ADULT	2 ADULTS, 1 INFANT, 1 Preschooler
Monthly Costs and Credits		
Housing – Rent	\$371	\$429
Housing – Utilities	\$163	\$310
Child Care	_	\$1,042
Food	\$428	\$1,165
Transportation	\$386	\$1,036
Health Care	\$196	\$715
Technology	\$86	\$116
Miscellaneous	\$163	\$481
Tax Payments	\$265	\$1,012
Tax Credits	\$0	-\$433
Monthly Total	\$2,058	\$5,873
ANNUAL TOTAL	\$24,696	\$70,476
Hourly Wage*	\$12.35	\$35.24

<sup>\*</sup>Wage working full-time required to support this budget

For ALICE Survival Budget sources, visit UnitedForALICE.org/Methodology

ALICE UPDATE, 2024 KEOKUK COUNTY, IOWA

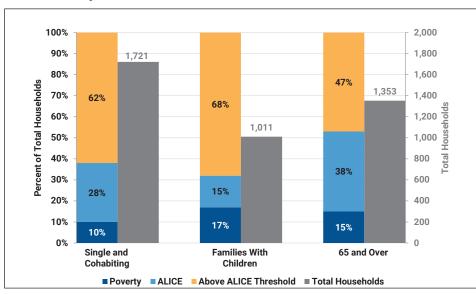
## Financial Hardship is Not Evenly Distributed

Groups with the largest number of households below the ALICE Threshold tend to also be the largest demographic groups. However, when looking at the percentage of each group that is below the ALICE Threshold, some groups are more likely to be ALICE than others.

By addressing the disparities in financial hardship by county demographics, community members can move toward more equitable solutions.

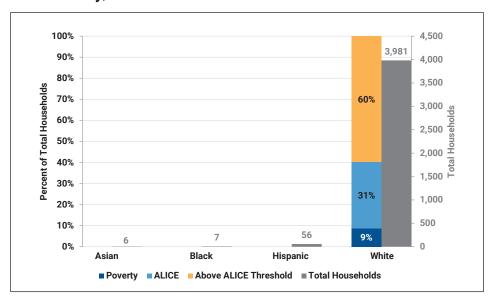
Visit UnitedForALICE.org/lowa to view more national, state, and county data.

### Household Financial Status by Household Type, Keokuk County, 2022



Sources: ALICE Threshold, 2022; American Community Survey, 2022

#### Household Financial Status by Race/Ethnicity, Keokuk County, 2022



Note: Asian, Black, and White racial categories are for one race alone. Race and Hispanic ethnicity are overlapping categories. The Asian and Black groups may include Hispanic households; the White group includes only White, non-Hispanic households. The Hispanic ethnic group may include households of any race.

Sources: ALICE Threshold, 2022; American Community Survey, 2022

#### **Keokuk County, 2022** % ALICE & Town Households Poverty 123 54% Delta city Hedrick city 260 39% Keota city 392 38% Richland city 199 873 Sigourney city South English city 112 50% What Cheer city 58% 262

Note: Municipal-level data on this page is 1 or 5-year averages for Incorporated Places. Counties and Places with populations over 65,000 are 1-year averages; otherwise, they are 5-year averages. Geographies with fewer than 100 households are not included. Therefore, totals will not match the county-level numbers.

ALICE UPDATE, 2024 KEOKUK COUNTY, IOWA