ALICE IN CHICKASAW COUNTY

2022 Point-in-Time Data

Population: 11,957 • Number of Households: 4,920

Median Household Income: \$72,734 (state average: \$69,588) Labor Force Participation Rate: 67.4% (state average: 66.6%)

ALICE Households: 26% (state average: 26%) • Households in Poverty: 9% (state average: 11%)

Financial Hardship Over Time

ALICE is an acronym for Asset Limited, Income Constrained, Employed — households that earn more than the Federal Poverty Level, but less than the basic cost of living for the county (the ALICE Threshold). Households below the ALICE Threshold — ALICE households plus those in poverty — can't afford the essentials.

Households move below or above the ALICE Threshold as economic factors and circumstances change. This was especially true amid the economic crosscurrents of the COVID-19 pandemic, with higher wages, inflation, and additional pandemic assistance. By 2022, 1,680 households (34%) were below the ALICE Threshold in Chickasaw County.

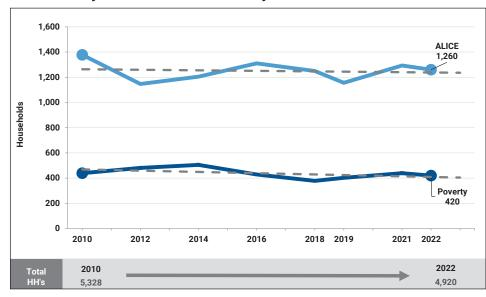
The Cost of Basics Outpaces Wages

The Household Survival Budget reflects the minimum cost to live and work in the current economy and includes housing, child care, food, transportation, health care, technology, and taxes. It does not include savings for emergencies or future goals like college or retirement. The Household Survival Budget is calculated at the county level and by household composition, as costs can vary greatly depending on location and household needs.

In 2022, household costs in Chickasaw County were well above the Federal Poverty Level of \$13,590 for a single adult and \$27,750 for a family of four.

To see costs for different household compositions in Chickasaw County, visit <u>UnitedForALICE.org/Household-Budgets/</u> lowa

Households by Income, Chickasaw County, 2010-2022



Note: See an interactive version of this data at <u>UnitedForALICE.org/lowa</u> Sources: ALICE Threshold, 2010–2022; American Community Survey, 2010–2022

Household Survival Budget, Chickasaw County, 2022			
	SINGLE ADULT	2 ADULTS, 1 INFANT, 1 Preschooler	
Monthly Costs and Credits			
Housing – Rent	\$440	\$429	
Housing – Utilities	\$163	\$310	
Child Care	_	\$1,148	
Food	\$456	\$1,242	
Transportation	\$386	\$1,036	
Health Care	\$196	\$715	
Technology	\$86	\$116	
Miscellaneous	\$173	\$500	
Tax Payments	\$290	\$1,064	
Tax Credits	\$0	-\$433	
Monthly Total	\$2,190	\$6,127	
ANNUAL TOTAL	\$26,280	\$73,524	
Hourly Wage*	\$13.14	\$36.76	

^{*}Wage working full-time required to support this budget For ALICE Survival Budget sources, visit <u>UnitedForALICE.org/Methodology</u>

ALICE UPDATE, 2024 CHICKASAW COUNTY, IOWA

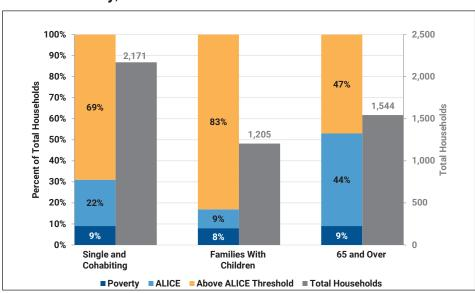
Financial Hardship is Not Evenly Distributed

Groups with the largest number of households below the ALICE Threshold tend to also be the largest demographic groups. However, when looking at the percentage of each group that is below the ALICE Threshold, some groups are more likely to be ALICE than others.

By addressing the disparities in financial hardship by county demographics, community members can move toward more equitable solutions.

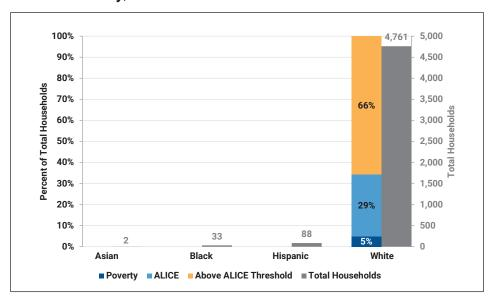
Visit UnitedForALICE.org/lowa to view more national, state, and county data.

Household Financial Status by Household Type, Chickasaw County, 2022



Sources: ALICE Threshold, 2022; American Community Survey, 2022

Household Financial Status by Race/Ethnicity, Chickasaw County, 2022



Note: Asian, Black, and White racial categories are for one race alone. Race and Hispanic ethnicity are overlapping categories. The Asian and Black groups may include Hispanic households; the White group includes only White, non-Hispanic households. The Hispanic ethnic group may include households of any race.

Sources: ALICE Threshold, 2022; American Community Survey, 2022

Chickasaw County, 2022			
Town	Total Households	% ALICE & Poverty	
Fredericksburg city	451	37%	
Ionia city	138	32%	
Lawler city	177	46%	
Nashua city	646	44%	
New Hampton city	1,491	42%	

Note: Municipal-level data on this page is 1 or 5-year averages for Incorporated Places. Counties and Places with populations over 65,000 are 1-year averages; otherwise, they are 5-year averages. Geographies with fewer than 100 households are not included. Therefore, totals will not match the county-level numbers.

ALICE UPDATE, 2024 CHICKASAW COUNTY, IOWA